Clinical research

Trends in admissions for COVID-19 in the United States between April 2020 and December 2021 and cardiovascular events

Kamleshun Ramphul¹, Jasninder Singh Dhaliwal², Shaheen Sombans³, Jatin Kumar Passi⁴, Shruti Aggarwal⁴, Nomesh Kumar⁵, Hemamalini Sakthivel⁶, Raheel Ahmed⁷, Renuka Verma⁸

¹Independent Researcher, Triolet, Mauritius

²Department of Internal Medicine, University of California, Riverside, US ³Independent Researcher, Hyderabad, India

⁴Department of Internal Medicine, Guru Gobind Singh Medical College, Faridkot, India ⁵Department of Internal Medicine, Detroit Medical Center Sinai Grace-Wayne State University, Michigan, US

⁶One Brooklyn Health System/Interfaith Medical Ctr Program, Brooklyn, NY, US ⁷Royal Brompton Hospital, part of Guy's and St. Thomas' NHS Foundation Trust, London, United Kingdom

⁸Department of Internal Medicine, University of Nevada, Las Vegas(UNLV), Las Vegas, US

Submitted: 26 February 2024; Accepted: 27 February 2024 Online publication: 30 March 2024

Arch Med Sci Atheroscler Dis 2024; 9: e60–e65 DOI: https://doi.org/10.5114/amsad/185410 Copyright © 2024 Termedia & Banach

Abstract

Introduction: Coronavirus disease 2019 (COVID-19) can lead to cardiovascular complications. We aimed to understand the trends in admission for COVID-19 and the incidence of various cardiovascular events.

Material and methods: The 2020 and 2021 National Inpatient Sample (NIS) was studied for cases of COVID-19 between April 2020 and December 2021 in the United States. Linear-by-linear association helped us understand the trends of various events.

Results: The number of cases of COVID-19 was highest in January 2021 (261,469 patients). The incidence of acute pulmonary embolism rose from 2.08% in April 2020 to 4.82% in November 2021, while deep vein thrombosis cases rose from 1.74% in April 2020 to 2.63% in December 2021. The incidence of cardiac arrest varied, with a maximum of 3.00% in August 2021. Similarly, acute ischemic stroke cases experienced their highest incidence in January 2021 (0.91%). The incidence of myocarditis was highest in April and May 2020 (0.42% each). Peak takotsubo cases were seen between October and December 2021. The highest overall all-cause mortality among COVID-19 cases was seen in April 2020 (16.74%).

Conclusions: Throughout the 21 months of our analysis, various trends in COVID-19 cases and incidence of cardiac events were noticed. This could relate to the different variants of COVID-19, their direct and indirect impact on coagulation pathways and the myocardial tissues, and the protective roles of the vaccines.

Key words: COVID-19, myocarditis, ischemic stroke, deep vein thrombosis, trends, epidemiology, united states, takotsubo, death.

ATHEROSCLEROTIC DISEASES AMS

Corresponding author:

Dr. Kamleshun Ramphul (adramphul@ hotmail.com) Independent Researcher, Triolet, Mauritius E-mail: adramphul@hotmail. com

Creative Commons licenses: This is an Open Access article distributed under the terms of the Creative Commons Attribution-NonCommercial-ShareAlike 4.0 International (CC BY -NC -SA 4.0). License (http://creativecommons.org/licenses/by-nc-sa/4.0/).

Introduction

Coronavirus disease 2019 (COVID-19), a new condition that first appeared in December 2019, stems from the severe acute respiratory syndrome coronavirus 2 (SARS-CoV2) virus. Due to the virus's rapid spread and contagious nature, on 11th March 2020, the World Health Organization (WHO) announced that COVID-19 was a global pandemic [1]. Initially, it appeared that COVID-19 patients presented mostly with respiratory symptoms such as cough and dyspnea, along with common symptoms of fatigue, fever, myalgia, and headache. However, as the pandemic progressed, there were several reports of the impact of the virus on the cardiovascular system. Complications such as thrombosis, ischemic stroke, cardiac arrhythmias, myocarditis, takotsubo, cardiac arrest, myocardial ischemia and infarction, deep vein thrombosis, and pulmonary embolism have all been reported [2-14].

The National Inpatient Sample (NIS) is the biggest freely accessible hospital database that is created as part of the Healthcare Cost and Utilization Project (HCUP), and supported by the Agency for Healthcare Research and Quality. It includes 20% of all US hospitalizations, which can be expanded to include over 97% of all cases nationally. Prior studies investigating the impact of COVID-19 during the first year were reported via the NIS 2020 [15–22]. As the NIS 2021 was recently released, we aim to provide a more extensive update on how the pandemic fared over its first 21 months [23].

Material and methods

Patients with a code of active COVID-19 were recruited using the ICD-10 codes U071 and J1282. We only considered patients who were aged 18 years or older. Using SPSS 29.0, we further included the ICD-10 codes for acute pulmonary embolism (APE), deep vein thrombosis (DVT), cardiac arrest (CA), acute ischemic stroke (AIS), myocarditis, and takotsubo cardiomyopathy (TC). The trends of the above conditions and the overall all-cause mortality were explored via linear-by-linear association analyses. As there were cells containing less than 11 patients/ month , the incidence of TC was reported on a quarterly basis, at a per 100,000 COVID-19 rate [23, 24].

Results

Trends in COVID-19 cases

The peak number of COVID-19 cases in the period April 2020-December 2021 was seen in January 2021, when 261,469 adults sought treatment. Between April and September 2020 minor fluctuations were seen, and from September 2020 to January 2021 the hospitalizations due to COVID-19 rose sharply. From January 2021 to June 2021, the number of cases started dropping as it reached a record low of 26,860 in June 2021. However, from June 2021 to August 2021 there was another rise (22,7129 cases in August 2021). Finally, after August 2021, the number dropped until October 2021, and in December 2021, it rose to 195,600 cases (Table I, Figure 1, $p_{\rm trend}$ < 0.01).

Trends in events of acute pulmonary embolism

Over the 21 months of our study, we found that the percentage of COVID-19 patients reporting APE events generally rose from 2.08% in April 2020 to reach a maximum incidence of 4.82% in November 2021. In December 2021, the rate dropped to 3.85% (Table I, Figure 2, p_{trend} < 0.01).

Trends in events of deep vein thrombosis

Initially events of DVT dropped from 1.74% in April 2020 to 1.20% in June 2020, and the rate stayed almost constant until December 2020 (1.30%). However, from December 2020, a rise was seen, to reach 2.42% in May 2021, followed by a drop until July 2021 (1.84%), and another rise until December 2021 (2.63%) (Table I, Figure 3, $p_{trend} < 0.01$).

Trends in events of cardiac arrest

An overall decreasing trend in incidence of cardiac arrest was seen between April 2020 and June 2021, from 2.80% to 1.58%. However, there were increasingly more cases between June 2021 and August 2021 (3.00%). Between August 2021 and October 2021, fewer events of cardiac arrests were seen (2.07% in October 2021). During the last two months of 2021, the number of cases rose again, as compared to October, and reached 2.58% in December 2021(Table I, Figure 4, $p_{trend} < 0.01$).

Trends in events of acute ischemic stroke

Our study noted that the overall incidence of AIS dropped between April 2020 (0.88%) and December 2020 (0.55%). However, a rise was seen in January 2021 (0.92%), and the number dropped again to reach 0.64% in April 2021. From April to December 2021, the incidence fluctuated, with an overall increasing trend, to attain a rate of 0.86% at the end of our study period (Table I, Figure 5, $p_{trend} < 0.01$).

Trends in events of myocarditis

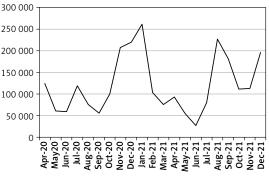
Various changes in events of myocarditis were observed. A drastic drop was seen between May 2020 (0.42%) and June 2020 (0.22%), and the number rose again in August 2020 (0.37%), followed by a decreasing trend until March 2021 (0.19%). A second peak was seen in June 2021 (0.41%) as the numbers of myocarditis soared, before eventually a decrease in the incidence oc-

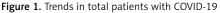
Kamleshun Ramphul, Jasninder Singh Dhaliwal, Shaheen Sombans, Jatin Kumar Passi, Shruti Aggarwal, Nomesh Kumar, Hemamalini Sakthivel, Raheel Ahmed, Renuka Verma

Month	PE (%)	DVT (%)	Cardiac arrest (%)	Acute ischemic stroke (%)	Myocarditis (%)	Death (%)
Apr-20	2.08	1.74	2.80	0.88	0.42	16.74
May-20	2.19	1.72	2.14	0.87	0.42	11.44
Jun-20	1.54	1.20	2.22	0.74	0.22	9.48
Jul-20	1.94	1.35	2.41	0.70	0.21	10.17
Aug-20	2.72	1.55	2.20	0.88	0.37	9.76
Sep-20	2.30	1.45	1.84	0.71	0.32	10.38
Oct-20	2.46	1.32	1.75	0.64	0.30	10.03
Nov-20	2.60	1.49	1.83	0.66	0.24	10.63
Dec-20	2.66	1.30	1.86	0.55	0.28	9.49
Jan-21	3.23	2.09	2.28	0.92	0.20	11.57
Feb-21	3.55	2.25	1.83	0.91	0.29	9.73
Mar-21	3.18	2.05	1.57	0.73	0.19	7.32
Apr-21	3.67	2.22	1.53	0.64	0.23	6.96
May-21	3.76	2.42	1.59	0.71	0.28	7.31
Jun-21	3.67	2.03	1.58	0.73	0.41	8.04
Jul-21	2.79	1.84	2.57	0.67	0.33	10.53
Aug-21	3.61	2.17	3.00	0.72	0.22	12.31
Sep-21	4.41	2.52	2.56	0.83	0.25	12.23
Oct-21	4.42	2.65	2.07	0.75	0.25	12.09
Nov-21	4.82	2.60	2.24	0.91	0.25	13.15
Dec-21	3.85	2.63	2.58	0.86	0.29	13.98
Overall	3.20	1.97	2.22	0.77	0.27	11.17

%

Table I. Incidence of complications seen in COVID-19 cases admitted between April 2020 and December 2021





curred until August 2021 (0.22%). Finally, between August 2021 and December 2021, the incidence almost plateaued before rising in December to 0.29% (Table I, Figure 6, $p_{\rm trend} < 0.01$).

Trends in rate of Takotsubo cardiomyopathy

Between April/June 2020 and April/June 2021, the incidence dropped from 96 per 100,000 to 49 per 100,000, and a transient rise occurred in October/December 2020 (84 per 100,000 COVID-19

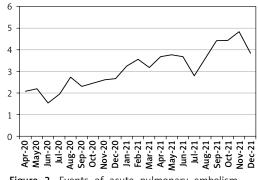


Figure 2. Events of acute pulmonary embolism among COVID-19 patients

cases). From April/June 2021 to October/December 2021, the incidence of TC rose to reach 111 per 100,000 COVID-19 cases ($p_{\rm trend}$ < 0.01) (Table II, Figure 7).

Trends in all-cause mortality among COVID-19 patients

We found that the overall mortality rate of COVID-19 adults followed a decreasing trend from April 2020 (16.74%) to April 2021 (6.96%). Howev-

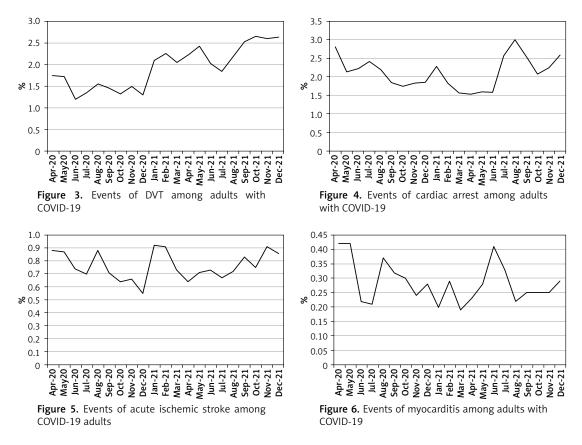


Table II. Incidence of takotsubo cardiomyopathy among COVID-19 patients

Variable	Period									
	April 2020 to June 2020	July 2020 to September 2020	October 2020 to December 2020	January 2021 to March 2021	April 2021 to June 2021	July 2021 to September 2021	October 2021 to December 2021			
Incidence of TC per 100,000 COVID-19 cases	96	62	84	76	49	99	111			

er, from April 2021 to December 2021, the number of hospital deaths rose to reach 13.98% (Table I, Figure 8, p_{trend} < 0.01).

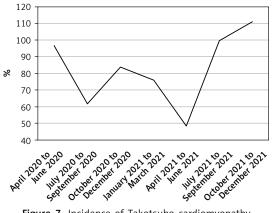


Figure 7. Incidence of Takotsubo cardiomyopathy among COVID-19 adults

The overall mortality rate was 10.92% in 2020 and 11.33% in 2021 (p < 0.01).

Discussion

Our results include several critical points that improve our understanding of the trends of sev-



Figure 8. Events of all-cause mortality among COVID-19 adults

Kamleshun Ramphul, Jasninder Singh Dhaliwal, Shaheen Sombans, Jatin Kumar Passi, Shruti Aggarwal, Nomesh Kumar, Hemamalini Sakthivel, Raheel Ahmed, Renuka Verma

eral complications in COVID-19 patients during the 21 months of the pandemic in our study (April 2020-December 2021). The peak number of hospitalizations seen in January 2021 correlates with the data released by the CDC for all confirmed cases of COVID-19 for the United States [25, 26]. Similarly, we also confirmed the peak seen in August 2021 in both studies. The data from the CDC however indicated the highest number of hospitalized cases during the week of January 15th 2022. We therefore encourage the expansion of our study when the HCUP releases the NIS 2022 in the future.

While our highest mortality was seen in April 2020, the CDC reported their highest rate in January 2021. This difference could be related to the number of deaths due to COVID-19 that took place outside of the hospitals, in emergency care units, and in centers not covered by the HCUP. The CDC data included any discharge ranks with U071 and did not include patients with a diagnosis code of J1282 (Pneumonia due to coronavirus disease 2019). Therefore, our results provide a hospitalization-based perspective on the mortality rates. In addition, HCUP data do not allow users to find the cause of death of the patients. We therefore encourage additional studies, with other databases, taking into account the main cause of deaths in COVID-19 hospitalizations during the pandemic [23, 27].

We also noted rising trends in events of APE and DVT, which followed similar patterns until November 2021. COVID-19 can activate various coagulation pathways, and the impact and severity can vary based on the SARS-CoV-2 variants. Our data do not include information about the viral subtype that the patients were infected with.

There were several drops in the incidence of several complications such as APE (May-June 2021), DVT (May-July 2021), AIS (February-July 2021), cardiac arrest (January-June 2021), which could hint at the protective roles of vaccines, which were introduced in December 2020, and the presence of variants with weaker coagulopathy effects and varying impact on the cardiovascular system. In addition, the drop seen in APE and AIS after November 2021 coincides with the appearance of the Omicron variant [28], which had weaker pathogenicity [29].

Our study also showed a sudden rise in myocarditis from March to June 2021, which subsequently dropped. In 2021, before the arrival of the Delta variant, the Alpha strain was believed to be responsible for 66% of all COVID-19 cases during that time. The Alpha variant also has a higher risk of complications (including myocarditis) than subsequent variants (e.g. Omicron) [28, 30]. Further studies on the roles of all the variants during that time and their subsequent virulence and impact on the myocardial tissues will help improve our understanding of this trend.

There are several limitations to our study as we are unable to monitor for the changes in symptoms, the radiographic changes seen across the various months of the pandemic, and the subset of the virus among the patients. An expansion of our findings with the collaboration of other hospitals can subsequently help strengthen our knowledge on this issue.

In conclusion, we found several changes in the number of COVID-19 cases between April 2020 and December 2021, with a peak number recorded in January 2021. Moreover, several fluctuations were seen for events of APE, AIS, myocarditis, DVT, TC, and mortality. The roles of the virulence and pathogenicity of the variants involved could not be studied from our database.

Acknowledgments

We are grateful to HCUP , AHRQ, and their collaborators for the database.

(https://hcup-us.ahrq.gov/partners.jsp)

Funding

No external funding.

Ethics approval

Not applicable.

Conflict of interest:

The authors declare no conflict of interest.

References

- 1. Ramphul K, Mejias SG. Coronavirus disease: a review of a new threat to public health. Cureus 2020; 12: e7276.
- 2. Kumar N, Verma R, Lohana P, Lohana A, Ramphul K. Acute myocardial infarction in COVID-19 patients. A review of cases in the literature. Arch Med Sci Atheroscler Dis 2021; 6: e169-75.
- 3. Ali MAM, Spinler SA. COVID-19 and thrombosis: from bench to bedside. Trends Cardiovasc Med 2021; 31: 143-60.
- 4. Botton J, Jabagi MJ, Bertrand M, et al. Risk for myocardial infarction, stroke, and pulmonary embolism following COVID-19 vaccines in adults younger than 75 years in France. Ann Intern Med 2022; 175: 1250-7.
- Almasri M, Ramphul K, Dhillon BK, Lohana P, Sombans S, Verma R. PO-05-194 cardiac arrhythmias among myocarditis patients positive with COVID-19 and associated mortality risk; an analysis from the 2020 National Inpatient Sample. Heart Rhythm 2023; 20: S669-70.
- 6. Ali M, Shiwani HA, Elfaki MY, et al. COVID-19 and myocarditis: a review of literature. Egypt Heart J 2022; 74: 23.
- 7. Cui LY, Cheng WW, Mou ZW, et al. Risk factors for pulmonary embolism in patients with COVID-19: a systemic review and meta-analysis. Int J Infect Dis 2021; 111: 154-63.
- 8. Ramphul K, Lohana P, Ramphul Y, et al. Hypertension, diabetes mellitus, and cerebrovascular disease predis-

pose to a more severe outcome of COVID-19. Arch Med Sci Atheroscler Dis 2021; 6: e30-e9.

- 9. Gorog DA, Storey RF, Gurbel PA, et al. Current and novel biomarkers of thrombotic risk in COVID-19: a Consensus Statement from the International COVID-19 Thrombosis Biomarkers Colloquium. Nature Rev Cardiol 2022; 19: 475-95.
- 10. Kollias A, Kyriakoulis KG, Lagou S, Kontopantelis E, Stergiou GS, Syrigos K. Venous thromboembolism in COVID-19: a systematic review and meta-analysis. Vasc Med 2021; 26: 415-25.
- 11. Sastry S, Cuomo F, Muthusamy J. COVID-19 and thrombosis: the role of hemodynamics. Thromb Res 2022; 212: 51-7.
- 12. Poor HD. Pulmonary thrombosis and thromboembolism in COVID-19. Chest 2021; 160: 1471-80.
- 13. Shah RM, Shah M, Shah S, Li A, Jauhar S. Takotsubo syndrome and COVID-19: associations and implications. Curr Probl Cardiol 2021; 46: 100763.
- 14. Techasatian W, Nishimura Y, Nagamine T, et al. Characteristics of Takotsubo cardiomyopathy in patients with COVID-19: systematic scoping review. Am Heart J Plus 2022; 13:100092.
- 15. Ajitha S, Adla Jala SR, Verma R, et al. Trends in heparin-induced thrombocytopenia in the pre-pandemic and peak-pandemic era, and impact of COVID-19 on mortality; an analysis via the national inpatient sample. Blood 2023; 142 (Suppl 1): 5519.
- 16. Cannon HR, Bobba A, Shekhar R, et al. Nationwide analysis of the clinical outcomes of patients admitted with COVID-19 infection with myocarditis and racial disparities in mortality. Curr Probl Cardiol 2023; 48: 101481.
- 17. Isath A, Malik AH, Goel A, Gupta R, Shrivastav R, Bandyopadhyay D. Nationwide analysis of the outcomes and mortality of hospitalized COVID-19 patients. Curr Probl Cardiol 2023; 48: 101440.
- Nanavaty D, Sinha R, Kaul D, et al. Impact of Covid-19 on acute myocardial infarction: a national inpatient sample analysis. Curr Problems Cardiol 2024; 49: 102030.
- 19. Nasrullah A, Gangu K, Shumway NB, et al. COVID-19 and pulmonary embolism outcomes among hospitalized patients in the united states: a propensity-matched analysis of national inpatient sample. Vaccines 2022; 10: 2104.
- Penwill NY, Roessler De Angulo N, et al. Changes in pediatric hospital care during the COVID-19 pandemic: a national qualitative study. BMC Health Services Res 2021; 21: 953.
- 21. Ramphul K, Sombans S, Verma R, et al. Characteristics and outcomes of 7620 multiple sclerosis patients admitted with COVID-19 in the United States. medRxiv 2023:2023.02.15.23285994.
- Shaka H, Ilelaboye AI, DeAngelo S, Gwira-Tamattey E, Vardar U. Increased national mortality in acute myocardial infarction hospitalization during the COVID-19 pandemic. Proc 2023; 36: 298-303.
- 23. HCUP National Inpatient Sample (NIS). Healthcare Cost and Utilization Project (HCUP). 2020-2021. Agency for Healthcare Research and Quality, Rockville, MD. www. hcup-us.ahrq.gov/nisoverview.jsp
- Trend weights for HCUP NIS DATA https://hcup-us.ahrq. gov/db/nation/nis/trendwghts.jsp 2023.
- COVID Data Tracker 2024. Available from: https://covid. cdc.gov/covid-data-tracker/#trends_weeklyhospitaladmissions_select_00.
- 26. World/Countries/United States. Available from: https:// www.worldometers.info/coronavirus/country/us/.

- 27. Trends in United States COVID-19 Hospitalizations, Deaths, Emergency Department (ED) Visits, and Test Positivity by Geographic Area 2024. Available from: https://covid.cdc.gov/covid-data-tracker/#trends_select_select_00.
- 28. CDC COVID-19 Response Team. SARS-CoV-2 B.1.1.529 (Omicron) Variant - United States, December 1-8, 2021. MMWR Morb Mortal Wkly Rep 2021; 70: 1731-4.
- 29. Wang L, Liu T, Yue H, et al. Clinical characteristics and high risk factors of patients with Omicron variant strain infection in Hebei, China. Front Cell Infect Microbiol 2023; 13: 1294904.
- 30. Katella K. Omicron, Delta, Alpha, and More: What To Know About the Coronavirus Variants. 2023. Available from: https://www.yalemedicine.org/news/covid-19variants-of-concern-omicron.